Meeting of Remuneration Committee held in Room M1, County Hall, The Rhadyr, Usk, NP15 1GA on Tuesday, 19th November, 2024 at 2.00 pm

Councillors Present County Councillor Ben Callard (Chair) County Councillors: Martyn Groucutt and Meirion Howells Officers in Attendance Julie Anthony, Human Resources (HR) Advisor Justine Cass, Deputy Monitoring Officer, Torfaen County Borough Council Richard Williams, Democratic Services Officer

APOLOGIES: None

1. Declarations of Interest

None received.

2. Confirmation of Minutes

The minutes of the meeting held on 22nd October 2024 were confirmed as an accurate record.

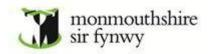
3. Independent Review for Senior Leadership Pay

We considered the independent review by Anne Phillimore, FCIPD, HR Consultant with a view to making recommendations on the salary structures for Strategic Leadership Team as they are not comparable with other councils in the Gwent area / Borders.

At the previous meeting the Committee received the summary of recommendations and a PowerPoint presentation from Anne Phillimore (appended to the minutes).

Anne Phillimore is an experienced public sector HR Consultant. She has undertaken similar reviews in other Welsh Local Authorities and has provided a comprehensive analysis and benchmarking of our remuneration levels against other local authorities. The scope of the independent review is concerned with the remuneration levels for strategic leadership roles including the Chief Executive. This includes eight roles which are:

- · Chief Executive.
- Deputy Chief Executive/Chief Officer, Resources (& s.151 Officer).
- Chief Officer, Children and Young People.
- Chief Officer, Social Care & Health.
- Chief Officer, People, Performance & Partnerships.
- Chief Officer, Law & Governance.



- Chief Operating Officer, Customer, Culture & Wellbeing.
- Chief Officer, Communities & Place.

The recommendations outlined in the independent review for the senior officers are as follows:

Chief Executive Officer – Tier 1

Anne Phillimore has recommended that pay is revised in line with Option 2 because it moves the Chief Executive salary into the lower part of the median quartile, circa £138,000-£148,000. £138,000 would take the salary just into the median quartile and would still be at the lower end of Welsh Council tier 1 salaries but would align more closely with population relativities. This pay range would also have the benefit of substantially reducing the number of organisations paying tier 2 and tier 3 staff above this rate and should increase the number of candidates available for this role in the fullness of time. This scale of increase, although substantial, would both keep Monmouthshire in line with similar organisations and provide some headroom in respect of salary levels at tier 2 and 3.

Deputy Chief Executive and Chief Officer, Resources (s.151 officer) -Tier 2

Anne Phillimore has recommended that pay is revised in line with Option 2 because it moves the tier 2 salary into the lower part if the median quartile circa £112,000-£125,000. This would take the salary just into the median quartile though would still be toward the lower end of Welsh Councils. This scale of increase – although not insubstantial, would both keep Monmouthshire in line with similar organisations and provide some headroom in respect of salary levels at tier 2 and 3. To ensure the acceptability of this increase, posts within the scale could be spot salaries which would control the pay bill; or there could be a scale of two or three points with a gateway beyond which progression would be linked to additional responsibilities – again this would provide some pay bill control.

<u>Chief Officer Children and Young People, Chief Officer Community and Place, Chief Officer Social Care and Health, Chief Officer Law and Governance (Monitoring Officer and Head of Democracy) – Tier 3</u>

Anne Phillimore has recommended that pay is revised in line with Option 2 because the move the tier 3 salary into the lower part if the median quartile circa £103,000 -113,000. This would take the salary into the median quartile and would then benchmark up to the mid-point of the salary scale. This level of increase – although substantial, would both keep Monmouthshire in line with similar organisations and provide some headroom in respect of salary levels at tier 4. To ensure the acceptability of this increase, posts within the scale could be spot salaries which would control the pay bill; or there could be a scale of two or three points with a gateway beyond which progression would be linked to additional responsibilities – again this would provide some pay bill control.



<u>Chief Officer People, Performance and Partnership and Chief Officer Customer, Culture</u> and Well Being – Tier 4

Anne Phillimore has recommended that pay is revised in line with Option 2 because it increases the tier 4 salary scale into the lower part if the median quartile circa £85,000-£93,000. This would take the salary into the median quartile which would then benchmark up to the mid-point. This scale of increase would both keep Monmouthshire in line with similar organisations and provide scope for a run through salary structure at this level and tier 5 and below. To ensure the acceptability of this increase, posts within the scale. To ensure the acceptability of this increase, posts within the scale could be spot salaries which would control the pay bill; or there could be a scale of two or three points with a gateway beyond which progression would be linked to additional responsibilities – again this would provide some pay bill control.

The result of accepting these recommendations would be an increase in pay from the 1st April 2025. After which they increase until the end of 2028/29 and then become a spot salary.

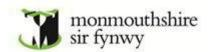
Having considered the independent review, the following points were noted:

- The independent review is objective and has been helpful in aiding the Remuneration Committee with regard to establishing a recommendation to Full Council in respect of Senior Leadership Pay.
- The recommendations outlined in the independent review, namely Option 2, were appropriate for Monmouthshire County Council as they would aid in the retention of existing senior leadership staff, as well as aid in future recruitment.
- The independent review for Senior Leadership Pay has been written in accordance with Monmouthshire County Council's Pay Policy.

We recommended that Full Council:

- (i) approves the recommendation in the independent review that the Strategic Leadership Team are paid in accordance with Option 2 and that the increase is spread over two years.
- (ii) recommends that a job evaluation scheme is put in place for all Chief Officer grades and that the pay structures are reviewed.

The meeting ended at 2.26 pm.



INDEPENDENT REVIEW

CHIEF EXECUTIVE OFFICER AND CHIEF OFFICER REMUNERATION MONMOUTHSHIRE COUNTY COUNCIL

SUMMARY OF RECOMMENDATIONS

REVIWER: Anne Phillimore FCIPD

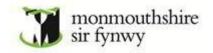
HR Consultant

DATE: Updated September 2024

SUMMARY OF RECOMMENDATIONS

Recommendations - introduction

- set out in the report at pages 16-22 are a number of risk assessed options for each senior management tier, together with my recommendations for a preferred option.
- There is no correct approach there will be a need to assess which approach will work best for the organisation given a range of competing drivers – needs to be "felt fair"
- In each option I have suggested a pay range for the tier but not all staff in that tier might start at the bottom of the range and move to the top. At senior level there are a number of approaches to managing salary scales,
 - Within a scale an appointments can be on a spot salary basis no automatic progression
 - Or an initial increment after 12 months service after thena spot salary



as above.

- The range becomes a scale with two/three increments in agreed timescale

CEX Tier 1

- that the CEX pay point is revised in line with option 2 above to better fit in terms of overall salary and population comparators in other Local Authorities and to provide scope to adjust the structures below if needed for business reasons.
- that the increased is phased over two years to allow the cost to be more easily managed from a budgetary perspective while retaining the benefits of the higher rate.
- that increments within the scale are set at £3k intervals and that after 12 months there is automatic movement up to £141k at this point I would suggest that the salary becomes a spot salary with future changes related to any additional job weight e.g. budget/scope of role etc.

Tier 2

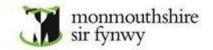
- that the tier 2 pay point is revised in line with option 2 above to better fit
 in terms of overall salary and population comparators in other Local
 Authorities and to provide scope to ensure that supporting salary
 structures are fit for purpose.
- that the increased is phased over two years to allow the cost to be more easily managed from a budgetary perspective while retaining the benefits of the higher rate.
- that increments within the scale are set at £4k intervals and that after 12 months there is automatic movement up to £116k at this point I would suggest that the salary becomes a spot salary with future changes related to any additional job weight e.g. budget/scope of role etc.

<u> Tier 3</u>

that the tier 3 pay point is revised in line with option 2 above to better fit in terms of overall salary and population comparators in other Local Authorities and to provide scope to adjust the structures below.

that the increased is phased over two years to allow the cost to be more easily managed from a budgetary perspective while retaining the benefits of the higher rate.

that increments within the scale are set at £3k intervals but that after 12 months there is automatic movement up to £107k- at this point I would suggest that the salary becomes a spot salary with future changes related to any additional job weight - e.g. budget/scope of role etc.



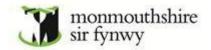
Tier 4

- that the tier 4 pay point is revised in line with option 2 above to better fit in terms of overall salary comparators in other Local Authorities and to provide scope to provide a run through salary structure for grades below.
- that there is no transitional arrangement for these job holders. I would recommend that the increased is phased over two years to allow the cost to be more easily managed from a budgetary perspective while retaining the benefits of the higher rate.
- that the two increments within the scale are set at £3k intervals and that after 12 months there is automatic movement up to £88k at this point I would suggest that the salary becomes a spot salary with future changes related to any additional job weight e.g. budget/scope of role etc.

General Notes on Recommendations

- Criteria that might influence individual pay points on relevant scales include: levels of accountability including statutory requirements, budgets, staff numbers and complexity - any increase in salary – outside an annual award – would only take place if there has been an increase in job scope or weight.
- The movement of several of the existing strategic leadership roles to a higher band and the overall repositioning of those jobs should create a salary structure that offers opportunities to increase responsibility and remuneration opportunities within Monmouthshire as posts become
- A run through pay scale would also provide a better salary structure in terms of managing talent and succession planning which would support the Organisation strategic goals.
- Suggested levels of salary increase allow for pay to be increased on promotion at all levels
- To ensure value for money from a revised pay scale, I would recommend that managers ensure that staff at all levels have job descriptions that are up to date and fully reflect the roles needed within the council and that these are appropriately evaluated within the existing job evaluation systems
- It is fundamental throughout any organisation that pay systems are supported by robust performance management arrangements.

Anne Phillimore FCIPD 18th September 2024



INDEPENDENT REVIEW

CHIEF EXECUTIVE OFFICER AND CHIEF OFFICER REMUNERATION MONMOUTHSHIRE COUNTY COUNCIL

REVIWER: ANNE PHILLIMORE FCIPD

HR CONSULTANT

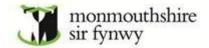
DATE: UPDATED SEPTEMBER 2024

Terms of Reference (pg 3)

Within the parameters for pay decisions in Pay Policy statement.

- to:
 - assess external market for pay differentials to ensure remuneration rates attract and retain high quality applicants for Senior Leadership roles.
 - research salaries in the external market, including neighbouring Councils and public sector organisations.
 - provide recommendations based on an objective analysis of the evidence available to inform appropriate options and actions to address any issues identified.
 - identify potential risks that might arise out of different courses of action and identify mitigating actions or evidence to reduce them.

Additional information was requested by the Council on 23rd September 2024 – <u>in particular requesting</u> the analysis include relative population data for benchmark Local Authorities.



Approach (pg 3)

Reviewed:

- legislative and policy context
- · relevant Monmouthshire County Council Policies.

Reviewed and analysed:

 a range of benchmarking information set out in detail at paragraph 6 and Annexes C-G (pgs27-39)

Spoken with:


CEX and the Deputy CEX

Market Context (pgs 4-8)

"Half of employers in education (52%) and public administration and other public sector (50%) report hard-to-fill vacancies."

"Expected pay awards in the public sector (3%) have again fallen below the rate in the private sector (4%), meaning it may become more difficult to retain public sector staff who could switch to the private sector."

- the labour market is particularly challenging for public sector organisations. This is reflected in the number of hard to fill vacancies reported by public sector employers.
- ▶ Staff at senior levels will have seen their salary value eroded in real terms. This in turn is likely to impact on the Council's ability to recruit and retain good leaders in a competitive national public and private recruitment market



Parameters and Analysis of Benchmarking undertaken (pgs. 9-11

Pay benchmarking data in this report is taken from Local Authority published Pay policies for 2024/5

Appendix C (pg.27):

sets out information for Councils in South and Mid Wales that provide the immediate job market within which Monmouthshire operates.

Appendix D (pg. 30):

provides comparison information on councils bordering onto Wales and Monmouthshire and a number of other English Authorities that are commutable from Monmouthshire.

Appendix E - Tables i-iv (pgs. 33-36):

set out the Council benchmark data for Tiers 1-4 in ascending salary levels. The tables also indicate the lower and upper quartile ranges and the mid-point

Parameters and Analysis of Benchmarking undertaken cont.

Appendix F - Table 1 (pg. 37)

sets out in table format the ranking order of the benchmark councils by populations size. Although population size provides a useful benchmark it needs to be taken in conjunction with a range of other variables such as social demography; complexity and geography

Appendix G (pg. 38):


sets out the pay levels for senior salaries in NHS Wales.

Appendix H (pg. 39):

sets out the pay levels for senior civil servants in Wales

Benchmarking comparisons can be made between the Senior Civil Service and the NHS, although there is little direct read across with Council roles, senior staff, particularly in corporate functions, do move between these sectors.

I have not included any private or third-party sector pay comparisons in terms of benchmarking as it remains difficult to equate job roles and weighting across the sectors.




Chief Executive – Head of Paid Services – Tier 1 (pg 12)

- ▶ CEO remuneration profiles (Appendix C; D and E(i)), set the ceiling for posts at Tier 2 and below.
- At CEO level transferability between sectors does take place the market is not just LA
- 29 organisations benchmarked range of the benchmark salaries is £102k to £295k.
- a midpoint salary of £156k (Newport)
- ▶ some correlation between the size of the LA and remuneration -not always the case.
- Monmouthshire = middle of the lower quartile (102k-£132k) does not align with the population benchmark where Monmouthshire sits just into the median range of Welsh Councils
- although it aligns with the joint population benchmark, the relevant English counties are not Unitary Authorities.

Deputy/Assistant Chief Executive/Strategic Director – Tier 2 (pg 13)

- ▶ (Appendix C; D and E(ii); benchmark included 25 organisations
- No consistency of title, or roles undertaken at this level
- Some Councils do not have any role equating to this tier in their structure
- A number of Councils have opted to have more than one strategic Director at this level
- ▶ Monmouthshire is in the lower quartile £86-£111.5k
- midpoint for posts at this level is £136k (Bridgend).
- ▶ 16 out of 25 organisations have a tier 2 salary the same, or higher than CEX in Monmouthshire –these postholders are a market for future CEX candidates

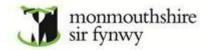


Strategic Director/Director/Chief Officers – Tier 3 (pg 13)

- ▶ Appendix C; D and E(iii). benchmark group for this tier is 25 organisations
- job titles and roles that sit in this tier are too numerous to list and there is no consistency of which roles sit in which tiers across Councils at this level.
- where they do not <u>exist</u> this is usually because there is more than one strategic Director in the tier above.
- ▶ Monmouthshire roles designated as Chief Officer Band A sit in the bottom quartile (£70k-£99.5k) of the salary
- The midpoint for this range is £115k (Pembrokeshire).
- ▶ Salaries in the top quartile of tier 3 all exceed the salary paid to the Monmouthshire CEX (tier1), and the tier 3 salaries that sit in the median and higher quartile tier 3 range (£103-£165.5) are all higher than the Monmouthshire tier 2 salaries.

Heads of Service - Tier 4 (pg 14)

- Appendix C; D and E(iv), benchmark consisted of 26 organisations
- posts at this level are generally described as Heads of Service. the types of roles that sit within the different tiers above and below tier 4 vary considerably between Councils
- Although staff in these roles are generally paid at JNC rates, there are variations in pay ranges across councils.
- ▶ Monmouthshire is in the lower quartile (£79,114-£82,970)
- midpoint sits between Bridgend (£93k) and Swindon (£95k) organisations above midpoint do pay tier 4 posts more than Monmouthshire tier 3 posts, but salary differentials are not as great as in tiers 1-3.




Findings (pgs14-16)

- Benchmarking across Local Authorities is challenging as there is a lack of consistency in approach across the sector.
- roles at lower tiers in some councils offer competitive rates of pay against higher tiers in Monmouthshire.
- ► Taking population data into account, Monmouthshire might position itself just above the lower quartile organisations i.e. the lower part of the median range which would
 - reflect its population and proximity to the English job market
 - ▶ fit well with Monmouthshire's ambition to be an employer of choice, especially when taken with the overall employment package being offered.
- A key decision is where the Council wishes to position itself in respect of its employment offer for these staff.
- ambition in the People Strategy as to be "...an employer of choice in our own sector and beyond". The Council has an attractive employment package and aims to retain this holistic approach to the employment offer but the more challenging economic context is impacting on job markets and employee expectations.

Findings Continued

- the positioning of Monmouthshire in the lower quartile leaves it vulnerable in an increasingly competitive market.
- Need to to attract and retain good leadership to drive forward organisational agenda.
- immediate risk of being seen to give salary increases to a small number of senior staff needs to be weighed against the medium to long term risks
- Balance between value for money, fairness and equity and ensuring a competitive position in the markets.
- Adjusting salaries for strategic leaders will have a consequential impact on the tier of managers who sit below - also form part of a highly competitive job sector
- BUT existing pay policy and job evaluation schemes provide flexibility to address recruitment or retention challenges - need to be used in a robust but equitable way to ensure roles are appropriately described and rigorously focussed on delivery.
- Staff need to understand the infrastructure for progression.



Recommendations - general (pg 16)

- set out below a number of risk assessed options for each tier together with my recommendation for a preferred option.
- ► There is no correct approach will need to assess which approach will work best for the organisation given a range of competing drivers needs to be "felt fair"
- ▶ In each option I have suggested a pay range for the tier but not all staff in that tier might start at the bottom of the range and move to the top. At senior level there are a number of approaches to managing salary scales,
 - Within a scale an appointments can be on a spot salary basis no automatic progression
 - Or an initial increment after 12 months service after thena spot salary as above.
 - The range becomes a scale with two/three increments in agreed timescale


Summary of Risks and Benefits – No change/lower quartile option all Tiers

Risks

- ▶ role are likely to be difficult to recruit to if they sit in the lower quartile especially if remunerated at a lower level than lower tiers other organisations
- ▶ The lower level of salary also inhibits adjustment of salaries of the tiers below which in turn provides a recruitment and retention risk to these posts.
- ▶ The salary level sitting in the lower quartile may not reflect the aspiration for Monmouthshire set out in the People strategy to be "...an employer of choice in our own sector and beyond"."

Benefits

- there would be unlikely to be any immediate impact to a no change option in terms of the CEX
- This option would be most acceptable in budget and public relations terms



Summary of Risks and Benefits – Median range option all Tiers

Risks

- ▶ Even with the increased salary the role may be difficult to recruit to as it sits just in the median quartile and will be remunerated at a lower level than lower tier posts in other organisations. This risk is likely to be substantially reduced in comparison to no change option.
- May not reflect the aspiration for Monmouthshire to be "...an employer of choice in our own sector and beyond". The Council may however feel that the employment package taken holistically could achieve this.

Benefits

- ▶ The higher salary would give greater scope to adjust salary levels in respect of the tiers below which in turn would reduce the recruitment and retention risks
- ▶ Although any increase in pay for these posts relative to other employees will pose both a budgetary and handling challenge benchmark data indicates that the present salaries are low for the size and responsibilities of the role and these increases do not put the Council out of kilter with other comparators .

Summary of Risks and Benefits - Mid point option all Tiers


Risks

Although any increase in pay for these posts relative to other employees will pose both a budgetary and handling challenge benchmark data indicates that the present salaries are low for the size and responsibilities of the role and these increases do not put the Council out of kilter with other comparators

Benefits

- The higher salary should be attractive to the recruitment market especially with the additional employment package benefits
- ▶ The higher salary would give greater scope to adjust salary levels in respect of the tiers below which in turn reduces the recruitment and retention risk to these posts
- ▶ The salary level would reflect the aspiration for Monmouthshire set out in the People strategy to be "...an employer of choice in our own sector and beyond".

The risks and benefits of the **upper quartile options** would be as above but with the likelihood of any increased risk not being offset by additional benefit



CEX pay - tier 1 (Appendix C; D and E(i)) pg 17-19

Option 1 - Lower Quartile

No change − £128,008

Option 2 - Median Range

- ▶ CEX salary into the lower part of the median quartile, circa £138k-£148k lower end of Welsh Council tier 1 <u>salaries</u>, <u>but</u> align more closely with population relativities.
- Would reduce the number of organisations paying tier 2 and tier 3 staff above this rate
- should increase the number of candidates available for this role in the fullness of time.
- ▶ This scale of increase, although substantial, would both keep Monmouthshire in line with similar organisations and provide some headroom


CEX pay - tier 1 (Appendix C; D and E(i)) continued

Option 3 - Mid Point

- Move CEX salary near to or above the mid-point of the benchmark circa £155k-£158k.
- in line with some other Welsh Councils including Powys.
- would eliminate organisations offering tier 2 and tier 3 salaries above the Monmouthshire tier 1 rate.
- ▶ This scale of increase to the salary would be substantial and would not reflect the benchmark relating to population size, but could reflect the "best in class" aspirations f

Option 4 - Top Quartile

Moving the CEX salary to the top quartile would require an increase up to £177k-£183k and would equate to salaries at some of the larger Councils in Wales and England.



Tier 1 CEX Recommendations

- that the CEX pay point is revised in line with option 2 above to better fit in terms of overall salary and population comparators in other Local Authorities and to provide scope to adjust the structures below if needed for business reasons.
- ▶ that the increased is phased over two years to allow the cost to be more easily managed from a budgetary perspective while retaining the benefits of the higher rate.
- ▶ that increments within the scale are set at £3k intervals and that after 12 months there is automatic movement up to £141k - at this point I would suggest that the salary becomes a spot salary with future changes related to any additional job weight - e.g. budget/scope of role etc.


Tier 2(Appendix C; D and E(ii)) (pgs 19-21)

Option 1 - Lower Quartile

▶ No change – £98,394-£100,950. The tier 2 salaries will remain as at present, adjusted by annual pay awards.

Option 2 - Median Range

- ▶ Move the tier 2 salary into the lower part if the median quartile circa £112k-£125k. This would take the salary just into the median quartile though would still be toward the lower end of Welsh Councils.
- ▶ This scale of increase would both keep Monmouthshire in line with similar organisations and provide some headroom in respect of salary levels at tier 2 and 3.
- ▶ To ensure the acceptability of this increase, posts within the scale could be spot salaries which would control the pay bill; or there could be a scale of two or three points with a gateway beyond which progression would be linked to additional responsibilities this would provide some pay bill control



Tier 2(Appendix C; D and E(ii)) continued

Option 3 - Mid point


- ▶ Move the tier 2 salary near to or above the mid-point of the salary and population benchmark, £135k-£138k.
- ▶ This would reduce the number of organisations paying tier 2 and tier 3 staff above this rate.
- ▶ This scale of increase to the salary would be substantial but would reflect the "best in class aspirations for Monmouthshire

Option 4 - Top Quartile

▶ Moving the tier 2 salary to the top quartile would require an increase up to £146k-£150k and would equate to salaries at some of the larger Councils in Wales and England and would be out of kilter with the benchmark data.

Tier 2 Recommendations

- ▶ that the tier 2 pay point is revised in line with option 2 above to better fit in terms of overall salary and population comparators in other Local Authorities and to provide scope to ensure that supporting salary structures are fit for purpose.
- ▶ that the increased is phased over two years to allow the cost to be more easily managed from a budgetary perspective while retaining the benefits of the higher rate.
- ▶ that increments within the scale are set at £4k intervals and that after 12 months there is automatic movement up to £116k – at this point I would suggest that the salary becomes a spot salary with future changes related to any additional job weight – e.g. budget/scope of role etc.



Tier 3(Appendix C; D and E(iii)pgs 21-22

Option 1 - Lower Quartile

No change −£90,683-94,533. The tier 3 salaries will remain at present adjusted by annual pay awards

Option 2 - Median Range

- ▶ Move the tier 3 salary into the lower part if the median quartile circa £103k -113k. This would take the salary into the median quartile and would then benchmark up to the mid-point of the salary scale.
- ▶ This level of increase although substantial, would both keep Monmouthshire in line with similar organisations and provide some headroom in respect of salary levels at tier 4. To ensure the acceptability of this increase, posts within the scale could be spot salaries which would control the pay bill; or there could be a scale of two or three points with a gateway beyond which progression would be linked to additional responsibilities again this would provide some pay bill control.


Tier 3(Appendix C; D and E(iii))continued

Option 3 - Mid Point

▶ Moving the tier 3 salaries to the mid-point would give a salary range of £115k-£117k, not significantly higher than option 2 as the salary differentials are smaller in tier 3.

Option 4 - Top Quartile

- ▶ Moving the tier 3 salaries to the top quartile would give a salary range of £123k-£140k, again the salary differentials are smaller in tier 3 but nevertheless this would provide as substantial increase that would align this tier with larger councils in Wales and England.
- ► The risks and benefits would be as with other tiers above with the likelihood of any increased risk not being offset by additional benefit



Tier 3 Recommendations

- ▶ that the tier 3 pay point is revised in line with option 2 above to better fit in terms of overall salary and population comparators in other Local Authorities and to provide scope to adjust the structures below.
- ▶ that the increased is phased over two years to allow the cost to be more easily managed from a budgetary perspective while retaining the benefits of the higher rate.
- ▶ that increments within the scale are set at £3k intervals but that after 12 months there is automatic movement up to £107k− at this point I would suggest that the salary becomes a spot salary with future changes related to any additional job weight e.g. budget/scope of role etc.


Tier 4(Appendix C; D and E(iv)) pgs 22-24

Option 1 - Lower quartile

No change − £79,114-£82,970 The tier 4 salaries will remain as present adjusted by annual pay awards.

Option 2 - Median Range

- ▶ Increase the tier 4 salary scale into the lower part if the median quartile circa £85k-£93k. This would take the salary into the median quartile which would then benchmark up to the mid-point.
- This scale of increase would both keep Monmouthshire in line with similar organisations and provide scope for a run through salary structure at this level and tier 5 and below.
- ▶ To ensure the acceptability of this increase, posts within the scale could be spot salaries which would control the pay bill; or there could be a scale of two or three points with a gateway beyond which progression would be linked to additional responsibilities again this would provide some pay bill control.



Tier 4(Appendix C; D and E(iv))continued

Option 3 Mid Point


- ▶ Moving the tier 4 salaries to the mid-point would give a salary range of £95k-£100k, not significantly higher than option 2 as the salary differentials are smaller in tier 4.
- The risks and benefits would be as with other tiers above with the likelihood of any increased risk not being offset by additional benefit.

Option 4 - Top Quartile

- ▶ Moving the tier 4 salaries to the top quartile would give a salary range of £105k-£110k, again the salary differentials are smaller in tier 4 but nevertheless this would provide aa substantial increase that would align this tier with larger councils in Wales and England.
- ▶ The risks and benefits would be as with other tiers above with the likelihood of any increased risk not being offset by additional benefit
- I have not provided a third option in respect of this tier as option 2 provides a comparable outcome.

Tier 4 Recommendations

- that the tier 4 pay point is revised in line with option 2 above to better fit in terms of overall salary comparators in other Local Authorities and to provide scope to provide a run through salary structure for grades below.
- ▶ that there is no transitional arrangement for these job holders. I would recommend that the increased is phased over two years to allow the cost to be more easily managed from a budgetary perspective while retaining the benefits of the higher rate.
- ▶ that the two increments within the scale are set at £3k intervals and that after 12 months there is automatic movement up to £88k at this point I would suggest that the salary becomes a spot salary with future changes related to any additional job weight e.g. budget/scope of role etc.



General notes on recommendations pg 24

- ▶ Criteria that might influence individual pay points on relevant scales include: levels of accountability including statutory requirements, budgets, staff numbers and complexity any increase in salary outside an annual award would only take place if there has been an increase in job scope or weight.
- ▶ The movement of several of the existing strategic leadership roles to a higher band and the overall repositioning of those jobs should create a salary structure that offers opportunities to increase responsibility and remuneration opportunities within Monmouthshire as posts become vacant.
- ▶ A run through pay scale would also provide a better salary structure in terms of managing talent and succession planning which would support the Organisation strategic goals.
- Suggested levels of salary increase allow for pay to be increased on promotion at all levels
- ▶ To ensure value for money from a revised pay scale, I would recommend that managers ensure that staff at all levels have job descriptions that are up to date and fully reflect the roles needed within the council and that these are appropriately evaluated within the existing job evaluation systems
- ▶ It is fundamental throughout any organisation that pay systems are supported by robust performance management arrangements.